Research article

Experimental design and modeling of heterogeneous catalytic activity for synthetic phosphate in conjugate addition

Younes Abrouki^{1,*}, Abdelkader Anouzla¹, Hayat Loukili¹, Rabiaâ Lotfi¹, Ahmed Rayadh¹, My Abdellah Bahlaoui¹, Saïd Sebti², Driss Zakarya¹ and Mohamed Zahouily¹

¹Department of Research, Faculty of Science and Technology, Mohammedia, Morocco ²Department of Chimistry, Faculty of Science Ben M'Sik, Casablanca, Morocco

*Corresponding author (E-mail: younesabrouki@gmail.com)

Abstract

The heterogeneous catalytic activity of synthetic phosphate for conjugate addition was studied. This catalyst was prepared by calcination a mixture of fluorapatite and sodium nitrate. The conjugate addition between *p*-methoxychalcone and thiophenol has been used as model reaction. A central composite design was successfully employed for experimental design and analysis of the results. The combined effect of reaction time (X1), solvent volume (X2), catalyst weight (X3) and impregnation ratio (X4) on the reaction yield (Y) was studied and optimized using response surface methodology.

Keywords: Conjugate addition, Fluorapatite, Heterogeneous catalyst, Response optimization, Central Composite Design.

Introduction

The use of solid basic and acidic catalysts has attracted attention in different areas of organic synthesis because of their advantages like environmental compatibility, reusability, high selectivity and convenient use and separation of products. Indeed, the use of heterogeneous catalysts [1] allows a simplification of the purification step to a simple filtration, separating the catalyst from the reaction media.

Global Research Journal of Molecular Catalysis

Vol. 1, No. 2, November 2013, PP: 23 - 33

Available online at http://scitecpub.com/Journals.php

In recent years, the organic reaction in heterogeneous media has been carried out in presence of several types of catalysts or solid supports, we can mention hydrotalcite [2], alumina [3], montmorillonite [4], zeolites [5], natural phosphate [6], animal bone meal [7], hydroxyapatite [8], synthetic diphosphate Na₂CaP₂O₇ [9], silica [10] and other catalysts with more or less success.

The Fluorapatite [11] catalyst is easily prepared from cheaper starting materials and is insoluble in organic solvents as well as water and very stable even at high temperatures, which makes catalyst recycling very convenient. However, little attention has been given to the usage of Fluorapatite as a catalyst in organic reactions. In the last years, it was utilized as an efficient heterogeneous solid catalyst for organic synthesis in a few cases. The Fluorapatite catalyst was successfully used for catalyzing several reactions such as Knoevenagel reaction [12], Michael addition [13], Synthesis of α,β -unsaturated arylsulfones [14], Hydration of nitriles [15], Friedel–Crafts alkylation [16], Transesterifications [17] and Biginelli reaction [18].

In continuation of our research work to develop a heterogeneous catalysis, we studied in this paper, the heterogeneous catalytic activity of synthetic phosphate in the organic reaction using response surface methodology [19]. The synthetic phosphate was prepared by calcination a mixture of fluorapatite and sodium nitrate. The conjugate addition between p-methoxychalcone and thiophenol has been used as model reaction.

Materials and Method

Preparation and Characterization of the Fluorapatite

The preparation of Fluorapatite catalyst (FAP) is carried out by co-precipitation method using diammonium phosphate, calcium nitrate and ammonium fluoride in presence of ammonia. The FAP obtained was calcined at 900 °C before use. The structure of this catalyst was confirmed by X-ray diffraction, infrared spectra and chemical analysis. The surface area for calcined FAP catalyst was determined by the BET method and found to be S=15.4 m² g⁻¹. The total pore volume was calculated by the BJH method at $P/P_0=0.98$ and found to be $V_T=0.0576$ cm³ g⁻¹.

Preparation and Characterization of the modified Fluorapatite

The modified Fluorapatite catalyst (Na/FAP) has been prepared by impregnation method followed by calcination at 900°C. The ratio of impregnation (*RI*) for Na/FAP catalyst was calculated according to equation (1).

$$RI = \frac{m}{m'} \tag{1}$$

RI: Impregnation ratio

m: Weight of sodium nitrate (NaNO₃)

m ': Weight of Fluorapatite (FAP)

For each Na/FAP catalyst, an amount of sodium nitrate was dissolved in 50 ml of distilled water and introduced onto 10g of the FAP in a glass flask. The mixture was stirred for 4h at room temperature and evaporated to dryness and calcined for 1 h at 900 °C before use.

The XRD patterns of calcined Na/FAP showed the apparition of new phases, so the CaO phase (2θ =32.2; 37.5 and 54.0) is clearly identified. Two new phases are probably CaNaPO₄ and Na₂Ca₄(PO₄)₃F obtained by an exchange of sodium with calcium. No crystalline phases of Na₂O and CaF₂ were observed.

The infrared spectra of Na/FAP catalyst are run at 150°C under vacuum (Fig. 1). The spectrum of dried Na/FAP seems to be a simple combination of nitrate and phosphates bands. It is worth noting that in spectra of both FAP and Na/FAP, no hydroxyls bands are observed in the range of 3000–4000 cm⁻¹.

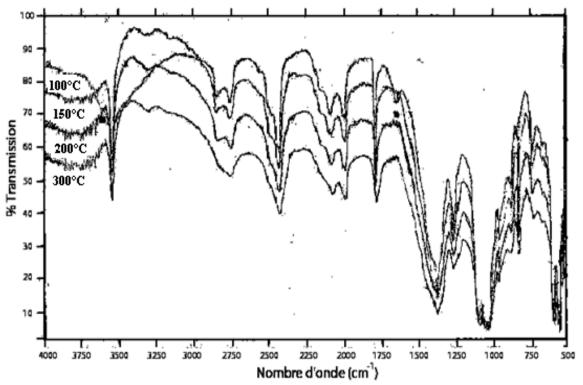


Figure 1. Infrared spectra of Na/FAP catalysts calcined at different temperatures.

The calcined material has a very interesting set of peaks for OH groups at high frequency (3710 and 3639 cm⁻¹) and a broad peak at around 1460 cm⁻¹ (Fig. 2). All these peaks are in the spectrum of Ca(OH)₂ when heated to 300°C to remove some water. Therefore, it seems that the active species in CaOH type unit, maybe formed by reaction of NaO

species with Ca centres.

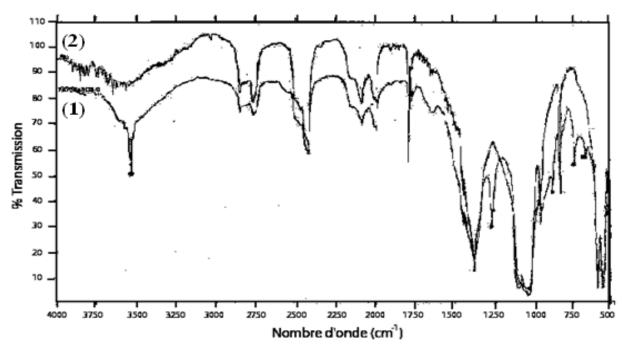


Figure 2. Infrared spectra of Na/FAP catalysts calcined (1) and no calcined (2).

General procedure

The general procedure is as follows: To a flask containing an equimolar mixture (1 mmol) of p-Methoxychalcone 1 and Thiophenol 2 in methanol catalyzed by FAP or Na/FAP was added and the mixture was stirred at room temperature until completion of the reaction, as monitored by thin layer chromatography (Fig. 3).

Figure 3. Catalytic carbon-sulfur bond formation by Na/FAP.

The catalyst was filtered, washed with dichloromethane and the filtrate was concentrated under reduced pressure. The crude product was purified by recrystallization. The product was analyzed by ¹H, ¹³C NMR and IR spectrometry.

Statistical analysis

Reaction time (X_1) , solvent volume (X_2) , catalyst weight (X_3) and impregnation ratio (X_4) were chosen as independent variables and the reaction yield (Y) as dependent output response variable. Independent variables, experimental range and levels for catalytic carbon-sulfur bond formation are given in Table 1.

Table 1. Experimental range and levels for catalytic carbon-sulfur bond formation.

Natural variable	Unit	Coded variables (X_i)						
Natural variable	Ome	-2	-1	0	+1	+2		
x_1 =Reaction time	min	1	3	5	7	9		
x_2 =Solvent volume	ml	0	0.75	1.5	2.25	3		
<i>x</i> ₃ =Catalyst weight	mg	30	60	90	120	150		
x_4 =Impregnation ratio	-	1/4	1/3	5/12	1/2	7/12		

A central composite design, with two replicates at the center point and thus a total of 26 experiments were employed in this study. The center point replicates were chosen to verify any change in the estimation procedure, as a measure of precision property. Experimental plan showing the coded value of the variables together with reaction yield are given in Table 2.

Table 2. Experimental design and results

Order	_	oded variab		Reaction yield	
	\mathbf{X}_{1}	\mathbf{X}_2	X_3	X ₄	•
01	+1	+1	+1	+1	96
02	+1	+1	+1	-1	63
03	+1	+1	-1	+1	94
04	+1	+1	-1	-1	51
05	+1	-1	+1	+1	95
06	+1	-1	+1	-1	57
07	+1	-1	-1	+1	91
08	+1	-1	-1	-1	48
09	-1	+1	+1	+1	82
10	-1	+1	+1	-1	56
11	-1	+1	-1	+1	74
12	-1	+1	-1	-1	46
13	-1	-1	+1	+1	84
14	-1	-1	+1	-1	52
15	-1	-1	-1	+1	71
16	-1	-1	-1	-1	37
17	+2	0	0	0	83
18	-2	0	0	0	53
19	0	+2	0	0	68
20	0	-2	0	0	51

Vol. 1, No. 2, November 2013, PP: 23 - 33

Available online at http://scitecpub.com/Journals.php

21	0	0	+2	0	86
22	0	0	-2	0	62
23	0	0	0	+2	84
24	0	0	0	-2	32
25	0	0	0	0	76
26	0	0	0	0	78

For statistical calculations, the variables X_i were coded as x_i according to the following relationship:

$$x_i = (X_i - X_0)/\delta X \tag{2}$$

The behaviour of the system was explained by the following quadratic equation:

$$Y = \beta_0 + \Sigma \beta_i X_i + \Sigma \beta_{ii} X_i^2 + \Sigma \beta_{ii} X_i X_i$$
 (3)

The results of the experimental design were studied and interpreted by STATGRAPHICS-Plus computer software to estimate the response of the dependent variable.

Results and Discussion

The most important parameters, which affect the efficiency of heterogeneous catalytic of conjugate addition between *p*-methoxychalcone and thiophenol catalyzed by modified fluorapatite are reaction time, solvent volume, catalyst weight and impregnation ratio. In order to study the combined effect of these factors, experiments were performed at different combinations of the physical parameters using statistically designed experiments. The reaction time range studied was between 1 and 9 min, the solvent volume was between 0 and 3 mL, the catalyst weight was between 30 and 150 mg and the impregnation ratio varied between 1/4 and 7/12.

Using the experimental results, the regression model equation (second order polynomial) relating the reaction yield and process parameters was developed and is given in Eqs. (4).

$$Y = +77.0 + 6.375*X_{1} + 2.54167*X_{2} + 5.04167*X_{3} + 15.875*X_{4}$$

$$-1.63542*X_{1}^{2} -3.76042*X_{2}^{2} - 0.135417*X_{3}^{2} - 4.13542*X_{4}^{2}$$

$$-0.0625*X_{1}X_{2} -1.1875*X_{1}X_{3} + 2.3125*X_{1}X_{4} -0.5625*X_{2}X_{3} -1.0625*X_{2}X_{4} -1.1875*X_{3}X_{4}$$

Apart from the linear effect of the parameter for the reaction yield, the RSM also gives an insight into the quadratic and interaction effect of the parameters. These analyses were done by means of Fisher's 'F'-test and Student 't'-test. The student 't'-test was used to determine the significance of the regression coefficients of the parameters. The P-values were used as a tool to check the significance of each of the interactions among the variables, which in turn may indicate the patterns of the interactions among the variables.

In general, larger the magnitude of t and smaller the value of P, the more significant is the corresponding coefficient term. The regression coefficient, t and P values for all the linear, quadratic and interaction effects of the parameter are given in Table 3.

Global Research Journal of Molecular Catalysis Vol. 1, No. 2, November 2013, PP: 23 - 33

Available online at http://scitecpub.com/Journals.php

It was observed that the linear terms $(X_1, X_2, X_3 \text{ and } X_4)$ and the squared terms $(X_2^2 \text{ and } X_4^2)$ were significant model terms whereas the squared terms $(X_1^2 \text{ and } X_3^2)$ and the interaction terms $(X_1X_2, X_1X_3, X_1X_4, X_2X_3, X_2X_4 \text{ and } X_3X_4)$ were insignificant to the response.

From the analysis of variance for model of catalytic carbon-sulfur bond formation, the model F-value of 25.92 implied that the model was significant. Values of Prob. > F (F0.01 (14, 11) = 4.29) less than 0.01 indicated that the model terms was significant.

The final empirical model in term of coded factors after excluding the insignificant terms for reaction yield is shown in Eq. (5):

$$Y = 77 + 6.375 * X_1 + 2.54167 * X_2 + 5.04167 * X_3 + 15.875 * X_4 - 3.76042 * X_2^2 - 4.13542 * X_4^2$$
 (5)

Table 3. Regression variance analysis of the model

Source of variation	Coefficient		v	Mean square	$\mathbf{F}_{\mathbf{exp}}$	Significance test	
Regression	-	8453.599	14	603.8285	25.9203	***	
βο	77	-	01	-	-	-	
β_1	6.375	975.375	01	975.375	41.87	***	
β_2	2.54167	155.042	01	155.042	6.66	*	
β_3	5.04167	610.042	01	610.042	26.19	***	
β_4	15.875	6048.38	01	6048.38	259.64	***	
β ₁₁	-1.63542	46.6837	01	46.6837	2	NS	
β_{12}	-0.0625	0.0625	01	0.0625	0	NS	
β_{13}	-1.1875	22.5625	01	22.5625	0.97	NS	
β_{14}	2.3125	85.5625	01	85.5625	3.67	NS	
β_{22}	-3.76042	246.82	01	246.82	10.6	***	
β_{23}	-0.5625	5.0625	01	5.0625	0.22	NS	
β_{24}	-1.0625	18.0625	01	18.0625	0.78	NS	
β ₃₃	-0.13541	0.320076	01	0.320076	0.01	NS	
β ₃₄	-1.1875	22.5625	01	22.5625	0.97	NS	
β ₄₄	-4.13542	298.502	01	298.502	12.81	***	

Residue	-	256.25	11	23.2955	-	-
Total	-	8709.85	25	-	-	-

***: $p \le 0.01$; **: $p \le 0.025$; *: $p \le 0.05$; NS: No significant.

Positive sign in front of the terms indicates synergistic effect, whereas negative sign indicates antagonistic effect. Interactions between independent variables are shown in three-dimensional surface plots with other variable being at fixed level (Fig. 4 A-F).

Fig. **4-A** shows the interaction between reaction time (X_1) and solvent volume (X_2) at constant value of the catalyst weight $(X_3=0)$ and the impregnation ratio $(X_4=0)$. Interaction between reaction time (X_1) and catalyst weight (X_3) at constant value of the solvent volume $(X_2=0)$ and the impregnation ratio $(X_4=0)$ is shown in Fig. **4-B**.

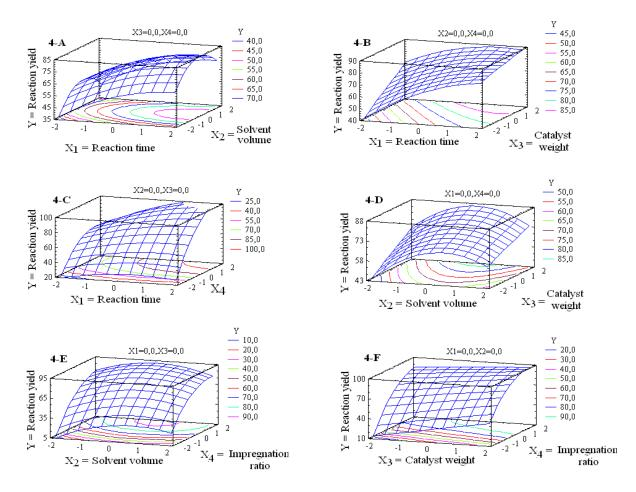


Figure 4. Response surface graphs for interactions between independent variables with other variable being at fixed level.

Fig. 4-C shows the interaction between reaction time (X_1) and impregnation ratio (X_4) at constant value of the solvent volume $(X_2=0)$ and the catalyst weight $(X_3=0)$. Interaction between solvent volume (X_2) and catalyst weight (X_3) at constant value of the reaction time $(X_1=0)$ and the impregnation ratio $(X_4=0)$ is shown in Fig. 4-D.

Global Research Journal of Molecular Catalysis Vol. 1, No. 2, November 2013, PP: 23 - 33

Available online at http://scitecpub.com/Journals.php

Fig. 4-E shows the interaction between solvent volume (X_2) and impregnation ratio (X_4) at constant value of the reaction time $(X_1=0)$ and the catalyst weight $(X_3=0)$. Interaction between catalyst weight (X_3) and impregnation ratio (X_4) at constant value of the reaction time $(X_1=0)$ and the solvent volume $(X_2=0)$ is shown in Fig. 4-F.

The main objective of this research is to determine the best reaction conditions to heterogeneous catalytic of conjugate addition between p-methoxychalcone and thiophenol catalyzed by modified fluorapatite. Then, using above-mentioned methodology for experimental design, the ranges of the parameters required to obtain optimum conditions were determined. In this optimization study, reaction yield was chosen as the objective function.

Furthermore, optimum conditions are often calculated in the presence of some constraints which ensure them to be more realistic. If the model used in the optimization study is an empirical one, high and low levels of the process parameters in the experimental design are considered, inevitably, as explicit constraints, in order to avoid extrapolation. Thus, the optimization problem for response is defined as:

Maximize:

$$Y =$$
high reaction yield (6)

- Constraints on the parameters *X*:

$$-\alpha_i < X_i < +\alpha_i$$
 $i=1,2,3,4$ (7)

The investigation of equation **5** showed that, if $X_1=0.5$, $X_2=0$, $X_3=0.5$ and $X_4=1$; the value predict from the results using response surface model is 94%.

The experimental checking in this point, i.e. under the optimum reaction conditions such as: reaction time=6min, solvent volume=1.5 mL, catalyst weight=105mg and impregnation ratio=1/2 with high reaction yield 95%, confirms this result.

The use of Na/FAP heterogeneous catalyst is particularly interesting since it's regenerated by calcinations at 900°C during 15 min, and after five successive recoveries, product **3** was obtained with same yield. Thus, we estimate that the surface of the synthetic phosphate Na/FAP catalyst presents certainly multicatalytic active sites. The basic sites (F of CaF₂ group and oxygen of PO₄, CaO and Na₂O group) enhance the donors nucleophilicity. The acidic sites (Ca²⁺, Na⁺ and phosphorus PO₄ group) probably increases the enone moiety polarization. Consequently, the carbon-sulfur bond formation is accelerated and the sulfanyl product is obtained by the transfer of proton. The products of undesirable side reactions resulting from 1,2 addition, polymerization and bis-addition are not observed.

Conclusion

The present study clearly demonstrated the high heterogeneous catalytic activity for synthetic phosphate Na/FAP in conjugate addition between *p*-methoxychalcone and thiophenol. This study clearly showed that response surface methodology was one of the suitable methods to optimize the best operating conditions to maximize the yield reaction condition. Graphical response surface was used to locate the optimum point.

Acknowledgement

We are grateful to Mr. Hamid Dhimane and Mr. Marc David of Laboratoire de Chimie et Biochimie Pharmacologiques et Toxicologiques, Université René Descartes Paris-France, for his help with data analysis.

Global Research Journal of Molecular Catalysis Vol. 1, No. 2, November 2013, PP: 23 - 33

Available online at http://scitecpub.com/Journals.php

References

- [1] Y. Abrouki, A. Anouzla, H. Loukili, R. Lotfi, A. Rayadh, M. A. Bahlaoui, S.Sebti, D. Zakarya, and M. Zahouily, "Process Optimization for Synthesis of Anti-Tuberculosis Drug Catalyzed by Fluor apatite Supported Potassium Fluoride," American Journal of Theoretical and Applied Statistics, vol. 2, no. 3, pp. 81-86, 2013.
- [2] Y. B. Wang, and J. M. Jehng, "Hydrotalcite-like compounds containing transition metals as solid base catalysts for transesterification," Chemical Engineering Journal Chemical Engineering Journal, vol. 175, no. 1, pp. 548-554, 2011.
- [3] S. Ahammed, S. Bhadra, D. Kundu, B. Sreedhar, and B. C. Ranu, "An efficient and general procedure for the synthesis of alkynyl chalcogenides (selenides and tellurides) by alumina-supported Cu(II)-catalyzed reaction of alkynyl bromides and diphenyl dichalcogenides," Tetrahedron, vol. 68, no. 51, pp. 10542-10549, 2012.
- [4] K. Motokura, S. Matsunaga, A. Miyaji, T. Yashima, and T. Baba, "Solvent-induced selectivity switching: intermolecular allylsilylation, arylsilylation, and silylation of alkynes over montmorillonite catalyst," Tetrahedron Letters, vol. 52, no. 50, pp. 6687-6692, 2011.
- [5] M. A. Uguina, J. L. Sotelo, and D. P. Serrano, "Toluene disproportionation over ZSM-5 zeolite: Effects of crystal size, silicon-to-aluminum ratio, activation method and pelletization," Applied Catalysis, vol. 76, no. 2, pp. 183-198, 1991.
- [6] Y. Abrouki, M. Zahouily, A. Rayadh, B. Bahlaouan, and S. Sebti, "A natural phosphate and doped-catalyzed Michael addition of mercaptans to α,β-unsaturated carbonyl compounds," Tetrahedron Letters, vol. 43, no. 49, pp. 8951-8953, 2002.
- [7] Y. Riadi, R. Mamouni, R. Azzalou, R. Boulahjar, Y. Abrouki, M. El Haddad, S. Routier, G. Guillaumet, and S. Lazar, "Animal bone meal as an efficient catalyst for crossed-aldol condensation," Tetrahedron Letters, vol. 51, no. 51, pp. 6715-6717, 2010.
- [8] M. Zahouily, Y. Abrouki, B. Bahlaouan, A. Rayadh, and S. Sebti, "Hydroxyapatite: new efficient Catalyst for the Michael addition. Catalysis," Catalysis Communications, vol. 4, no. 10, pp. 521-524, 2003.
- [9] M. Zahouily, Y. Abrouki, and A. Rayadh, "Na₂CaP₂O₇, a new catalyst for Michael addition," Tetrahedron Letters, vol. 43, no. 43, pp. 7729-7730, 2002.
- [10] F. Adam, J. N. Appaturi, and A. Iqbal, "The utilization of rice husk silica as a catalyst: Review and recent progress," Catalysis Today, vol. 190, no. 1, pp. 2-14, 2012.
- [11] Y. Abrouki, A. Anouzla, H. Loukili, R. Lotfi, A. Rayadh, M. A. Bahlaoui, S.Sebti, D. Zakarya, and M. Zahouily, "Central Composite Experimental Design Applied to the Catalytic Carbon-Sulfur Bond Formation by Fluorapatite Catalyst," American Journal of Applied Chemistry, vol. 1, no. 2, pp. 22-27, 2013.
- [12] S. Sebti, R. Nazih, R. Tahir, L. Salhi, and A. Saber, "Fluorapatite: new solid catalyst of the Knoevenagel reaction in heterogeneous media without solvent," Applied Catalysis A: General, vol. 197, no. 2, pp. 187-190, 2000.
- [13] M. Zahouily, Y. Abrouki, A. Rayadh, S. Sebti, H. Dhimane, and M. David, "Fluorapatite: efficient catalyst for the Michael addition," Tetrahedron Letters, vol. 44, no. 12, pp. 2463-2465, 2003.
- [14] M. Zahouily, M. Salah, B. Bahlaouane, B. Mounir, A. Rayadh, and S. Sebti, "Sodium/Fluorapatite as a new solid support for the synthesis of α,β-unsaturated Arylsulfones," Catalysis Letters, vol. 96, no. 1, pp. 57-61, 2004.
- [15] A. Solhy, A. Smahi, H. El Badaoui, B. Elaabar, A. Amoukal, A. Tikad, S. Sebti, and D. J. Macquarrie, "Efficient hydration of nitriles to amides catalysed by sodium nitrate modified fluorapatite," Tetrahedron Letters, vol. 44, no. 21, pp. 4031-4033, 2003.

Global Research Journal of Molecular Catalysis Vol. 1, No. 2, November 2013, PP: 23 - 33

Available online at http://scitecpub.com/Journals.php

- [16] R. Tahir, K. Banert, and S. Sebti, "Friedel-Crafts-type conjugate addition of indoles using fluorapatite doped zinc bromide as efficient solid catalyst," Applied Catalysis A: General, vol. 315, no. 1, pp. 147-149, 2006.
- [17] A. Solhy, J. H. Clark, R. Tahir, S. Sebti, and M. Larzek, "Transesterifications catalysed by solid, reusable a patite–zinc chloride catalysts," Green Chemistry, vol. x8, no. 10, pp. 871-874, 2006.
- [18] H. El Badaoui, F. Bazi, R. Tahir, H.B. Lazrek, and S. Sebti, "Synthesis of 3,4-dihydropyrimidin-2-ones catalysed by fluorapatite doped with metal halides," Catalysis Communications, vol. 6, no. 7, pp. 455-458, 2005.
- [19] Anouzla, Y. Abrouki, S. Souabi, M. Safi, and H. Rhbal, "Colour and COD removal of disperse Dye solution by a novel Coagulant: Application of statistical Design for the optimization and Regression analysis," Journal of Hazardous Materials, vol. 166, no. 2, pp. 1302-1306, 2009.